## **304 S/S BAR FRIDGES WITH SPLASHBACK**



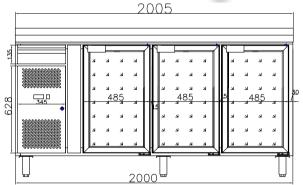
- 2 levels of shelving plus floor
- Stainless steel shelves
- Infill shelves behind door frames for extra storage
- Dixell digital temp. controls & read-out
- Ambient 43°C & 40% RH
- Fan-forced evaporator cooling
- Internal corners constructed for easy cleaning
- Auto defrost
- Self evaporating drainage
- Insulation is CFC & HCFC free
- Touch close doors
- Castors
- Handy utensil drawer

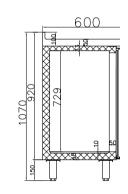




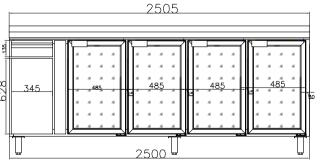












П	la_	600	
1070	77	9	150-

Code	Litre	Dimensions (WxDxH mm)	Weight (kg)	Temperature Range	Ambient/ RH%	Voltage	Power (W/A)
3 door							
CM20G	523.4	2005x600x1030+50	150	+2 to +8	43/40	240	350/10
4 door							
CM25G	720.8	2505x600x1030+50	180	+2 to +8	43/40	240	350/10

Allow 100mm clearance for installation, all vents must be left clear.