HEATED WET BAIN MARIE / HOTFOOD BAR

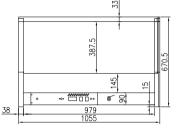


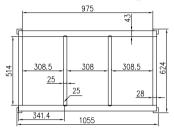
- Double row ½ GN pan hot food display bar (Pans sold separately)
- Pan divider included
- Can take pan up to 100mm deep
- Enhances food presentation whilst keeping food at correct serving temperature
- Stainless steel construction with Pans not included. tubular frame
- Italian heating element
- Safety lock ball valve drain
- Streamlined for easy cleaning
- Overhead heating lamps
- Rear sliding door
- Toughened glass

- Select on page 226
- Optional trolley also available



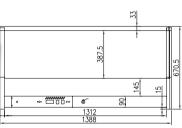


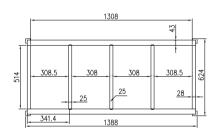







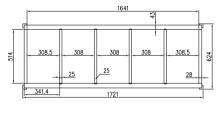












7	295	≓-,
	E .	395
	15	ľ
_	548 624	_

Code	Dimensions (WxDxH mm)	Weight (kg)	Temperature Range °C	Voltage	Power (kW/A)		
Angled Front							
BM11TD	1055x630x700	38	+35 to +85	240	2.3/10		
BM14TD	1388x630x700	55	+35 to +85	240	2.8W/15		
BM17TD	1721x630x700	80	+35 to +85	240	3.5W/15		
Trolleys							
BMT11	1060x630x750	_	_				
BMT14	1400x630x750	_					
BMT1 <i>7</i>	1750x630x750	_	<u> </u>		_		