

moduline



item #	
model #	
project #	
sis#	
aia #	

COMBI GCE110C Combi oven

CONSTRUCTION **FEATURES**

- Tightness chamber with radiused corners
- Total thermic insulation with rock or glass wool
- Long lasting front seals made up of food grade of high heat resistance
- Removable side racks to facilitate cleaning
- Internal drain for easy cleaning
- Ventilated heating provided by high efficiency protected heating elements
- Snap-shut door
- Adjustable feet
- Easy access to facilitate maintenance and repair
- Double low-emission glass door with internal ventilation
- Openable inside glass of the door
- Condensation drip tray under the door and connected to the oven drainage system.

FUNCTIONAL FEATURES

- Electromechanical controls: main switch, lights switch, timer, moisture, temperature, fan speed
- Simplified, user-friendly controls
- Periodic reversal of direction of rotation of the fan for better air distribution
- Automatic stopping of fans when the door is opened
- Manual humidity vent
- End-of-cycle buzzer
- Chamber with safety thermostat
- Operating temperature: from 30°C to 280°C
- SpeedGrade fan speed adjustment
- Glazed door plus lighting
- Removable GN1/1 tray racks

	OPTIONS
ጴ	ACCESSORIES

Supports
External hand shower
Water filter system
Grids
Trays
Opposite side opening

MODULINESRL



TECHNICAL INSTALLATION DIAGRAM

Electricity supply cable inlet



Safety vent humidity



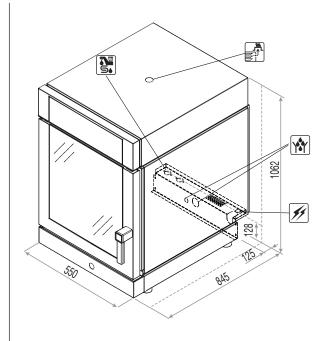
Chamber drain

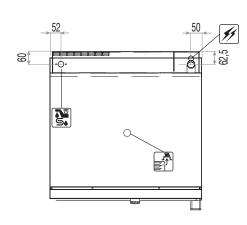


Softened water inlet

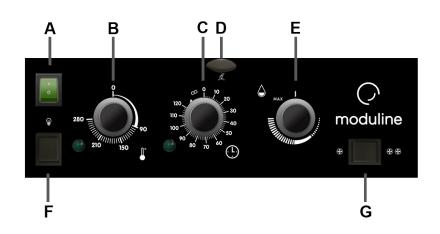


Important - Drawing and dimensions refer to the standard version. They may change with the addition of accessories or options.





Overall dimensions (W x D x H) - mm	550 x 845 x 1062h	Product max capacity [Kg]	24
Trays capacity	10 x GN 1/1	Total input [kW]	12,5 (400V)
Distance [mm]	64	Amps. [A]	18,1 (400V)
Power supply	380-415V 3N 50/60Hz	Water pressure [kPa]	150 ÷ 500
Working temperature [°C]	30 ÷ 280	Net weight [Kg]	100



- A ON/OFF switch
- B Cavity temperature knob
- C Time setting knob
- D Knob opening/closing exhaustion vent
- E Cavity humidity control knob
- F Switch Light
- G Switch double speed

MODULINESRL