

SALAD DRIER ES-100 230/50-60/1

Capacity per cycle: 6 Kg. / 10 gal.



P/N 1000700



before cycle starts.

- Braking system safety mechanism: allowing basket to stop turning as soon as lid opens.
- ✓ An indicator appears when the door is open.

NCLUDES

√ Castors with brake.

√ Stainless steel drying basket.

Accessories

☐ Stainless Steel Basket set

SALES DESCRIPTION

Fast, sleek, quiet, user-friendly, safe, smooth running commercial salad spinner, designed to efficiently dry up to 6 Kg. / 10 gal. of salad per cycle at a maximum speed of 900rpm.

Portable. Equipped with locking wheels. Cycle memory. 2-speed-appliance.

- Sammic salad spinners dry lettuce and other vegetables in as low as 1-3 minutes owing to their fast speed (900 r.p.m), ensuring good product quality.
- Equipped with powerful three-phase motors controlled by highly reliable electronic speed variator, which enables the salad dryer to be connected to a single-phase electrical mains supply.
- √ Stainless steel construction.
- ✓ Lightweight and removable stainless steel basket.
- Compact geometry: easily fits under conventional standard countertops.
- Equipped with castors allowing the operator to wheel unit around the kitchen and under a countertop for easy storage.
- ✓ Transparent, heavy duty lid for ease of control.
- Lid equipped with a self-opening mechanism, for ease of access to basket.
- √ User-friendly, waterproof control panel. Advanced features
- ✓ Electronic timer with 3 fixed cycles.
- Weight distribution detection system (VCS) to prevent rattling of the unit. Self lock-in mechanism to ensure basket is properly secured









Polígono Basarte, 1. 20720 Azkoitia, Spain

phone +34 943 15 72 36 sales@sammic.com



Project	Date
Item	Qty

Approved

P/N 1000700

SALAD DRIER ES-100 230/50-60/1

Capacity per cycle: 6 Kg. / 10 gal.

SPECIFICATIONS

Capacity per load: 6 Kg Drainer hourly production: 120 Kg - 360 Kg Timer (min-max): 60 " - 120 " - 180 " Motor speed: 900 rpm Total loading: 550 W Electrical supply: 230 V / 50-60 Hz / 1 ~ Plug: EU

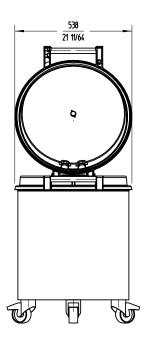
External dimensions (WxDxH)

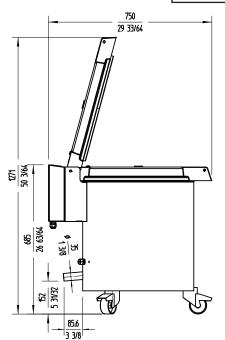
- ✓ Width: 540 mm
- ✓ Depth: 750 mm
- ✓ Height: 665 mm

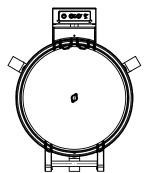
Net weight: 48 Kg

Crated dimensions

660 x 820 x 860 mm Gross weight: 55 Kg.







sammic | www.sammic.com Food Service Equiment Manufacturer

Polígono Basarte, 1. 20720 Azkoitia, Spain

phone +34 943 15 72 36 sales@sammic.com



Project	Date
Item	Qty

Approved