

VERRO SERIES: VTEP-12 Teppanyaki 1200mm

.. ,

ltam.

Project.	 	 	nem	
•				



Standard Features:

- AISI 304 grade stainless steel
- Heavy duty complete stainless-steel cabinet frame
- 22MJ aluminized tube burner
- Top welded smooth mild steel plate 24mm thick
- Multi-setting gas valve as standard allowing for greater regulation of flame setting
- Piezo ignition and flame failure device

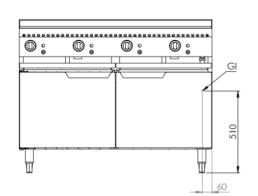
Droinate

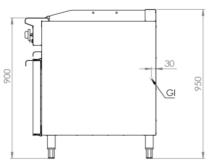
- Easy to clean fat spillage trays
- Easy access to all components for servicing and adjustment
- 24 month warranty

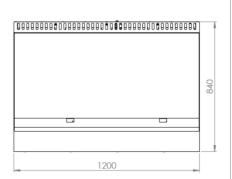
Options:

- Castors
- Plinth mounted
- · Natural or LP gas

Specifications:







MODEL	LENGTH	LENGTH DEPTH HEIGHT		GAS CONSUMPTION (Mj/h)		
WIODEL	(mm)	(mm)	(mm)	NG	LPG	
VTEP-12	1200	840	950	88	88	

Connections:

GAS (GI)	SUPPLY PRESSURE (kPa)			
(BSP)	NG	LPG		
³¼" (M)	1.0	2.6		

- Regulator is included in the unit
- Must be installed by an authorised installer

Due to ongoing Product Development, Product Improvement and Research, B+S Commercial Kitchens reserves the right to alter specification without notice.



