

Project:	Item:
1 10,00.	iteiii.



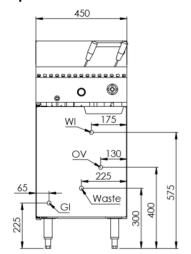
Standard Features:

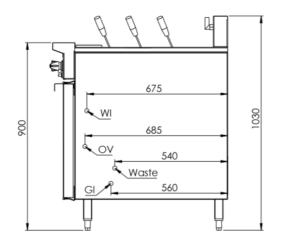
- Stainless Steel Frame
- 1.5mm Thick AISI 316 Stainless Steel Tank
- Multi-setting gas valve as standard for greater regulation of flame setting
- Efficient Target Burner
- Piezo Ignition and Flame Failure
- Swivel laundry arm easily controlled by front mounted tap
- Inbuilt water impurities
- 21-litre water capacity
- Baskets Included
- 12-month warranty

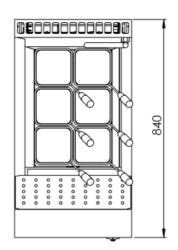
Options:

Natural or LP Gas

Specifications:







MODEL	LENGTH (mm)	DEPTH (mm)	HEIGHT (mm)	GAS CONSUMPTION (Mj/h)	
				NG	LPG
KPC-6	450	840	1030	75	80

Connections:

GAS (GI)	WATER	WASTE (W)	SUPPLY PRE	SSURE (kPa)
(BSP)	(WI)	(HOSE & BSP)	NG	LPG
³⁄₄" (M)	½" (Copper)	Waste = 1" (F) OV = 1" (M)	1.0	2.6

- Regulator is included in the unit
- Must be installed by an authorised installer

Due to ongoing Product Development, Product Improvement and Research, B+S Commercial Kitchens reserves the right to alter specification without notice.



